

#### MINI FULL INOX RECESSED

#### E91582-

base number Color

Color Lens Temperature Options

1.To build a product code in our configurator select the specify button on the base model # product page

2. To build a manual product code on this datasheet choose from the options listed below in blue font and add the suffix to the base model #

#### **GENERAL**

Series: Mini

Subseries: Mini Full Inox

Brand: Platek

<u>Division: Exterior</u> Mounting Type: Recessed

Mounting Location: In-Ground

Subcategory: Drive Over

PHYSICAL

Shape: Round

Diameter (mm): 152

Diameter (in): 6

Height (mm): 80

Height (in): 3 1/8

Light Distribution: Uplight

Load Resistance (kg): 2500

Load Resistance (lbs): 5511

Installation Requirement: Installation in sleeve set in concrete with a 20-30 cm gravel drain bed

20 30 cm gravet dram bet

Screws: A4 stainless steel
Diffuser: Extra Clear Flat Tempered Glass - 15mm / 15/32"

Fixture Finish: SST

Fixture Material: Stainless Steel

Cable Details: Supplied with 1 power cable 0.5m in length

#### **ELECTRICAL**

Lamp Type: LED

Input Wattage (W): 10

Total Output Wattage (W): 8.4

Driver Included: No

Driver Location: Remote

Driver Type: Constant Current - 120 / 277Vac

Driver Class: Class 2

Input Voltage (V): 120 - 277

Constant Current (MA): 500

Upon Request: (Not included - see components [IP68 or higher enclosure to be supplied by others]) 0-10Vdc dimming / Phase dimming

120Vac only / Non-dimming

#### LED

Number of LEDs: 6

Color Temperature (°K): 3000 / 4000

Max. Delivered Lumen (lm): 775 - 906 / 805 -995

CRI: >80 CRI

Lamp Life (hrs): 60000

#### OPTICAL

Optic°: 9 / 28 / 44

Beam Angle: Asymmetrical

#### RATINGS AND CERTIFICATIONS

Certified By: Certified for North American Standards

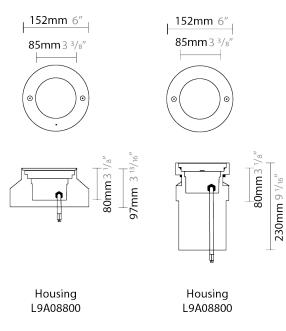
IP rating: IP68

IK Rating: IK10

Bug Rating: B0 U4 G0

PROJECT
TYPE
SPECIFIER
QUANTITY
DATE





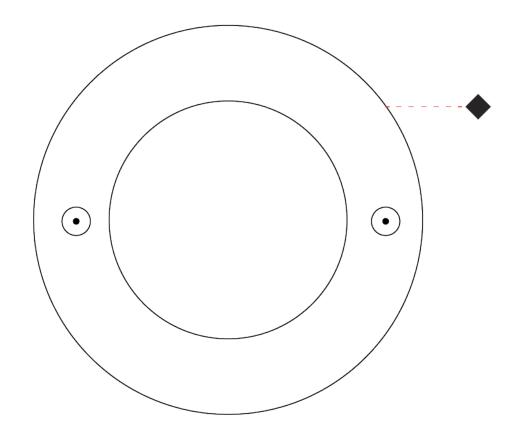




# **MINI FULL INOX RECESSED**

E9I582-

| PROJECT   |  |  |
|-----------|--|--|
| TYPE      |  |  |
| SPECIFIER |  |  |
| QUANTITY  |  |  |
| DATE      |  |  |





# **ZANEEN**®

### MINI FULL INOX RECESSED

#### E91633-

base number Lens

Options

1.To build a product code in our configurator select the specify button on the base model # product page

2. To build a manual product code on this datasheet choose from the options listed below in blue font and add the suffix to the base model #

#### GENERAL

| Series: Mini                 |  |
|------------------------------|--|
| Subseries: Mini Full Inox    |  |
| Brand: Platek                |  |
| Division: Exterior           |  |
| Mounting Type: Recessed      |  |
| Mounting Location: In-Ground |  |

Subcategory: Drive Over

| PHYSICAL  |
|---|
| Shape: Round  |
| Diameter (mm): 152  |
| Diameter (in): 6  |
| Height (mm): 80   |
| Height (in): 3 1/8  |
| Light Distribution: Uplight   |
| Load Resistance (kg): 2500  |
| Load Resistance (lbs): 5511   |
| Installation Requirement: Installation in sleeve set in concrete with a 20-30 cm gravel drain bed |
|   |

Screws: A4 stainless steel

Diffuser: Extra Clear Flat Tempered Glass - 15mm / 15/32"

Fixture Finish: SST

Fixture Material: Stainless Steel

Cable Details: Supplied with 1 power cable 0.5m in length

#### **ELECTRICAL**

Lamp Type: LED

Total Output Wattage (W): 11.5

Dimming: Bluetooth technology or DMX

Control Gear: DMX

Driver Included: No

Driver Location: Remote

Driver Type: Constant Current - Universal

Input Voltage (V): 120 - 277

Constant Current (MA): 500

#### LED

Number of LEDs: 8

Color Temperature (°K): RGBW

CRI: >80 CRI

Lamp Life (hrs): 60000

Special LEDs offerings: RGBW

#### OPTICAL


Optic°: 9 / 28 / 44

#### **RATINGS AND CERTIFICATIONS**

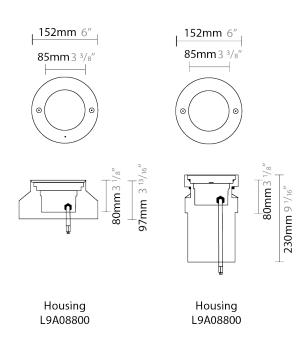
Certified By: Certified for North American Standards

IP rating: IP68

IK Rating: IK10







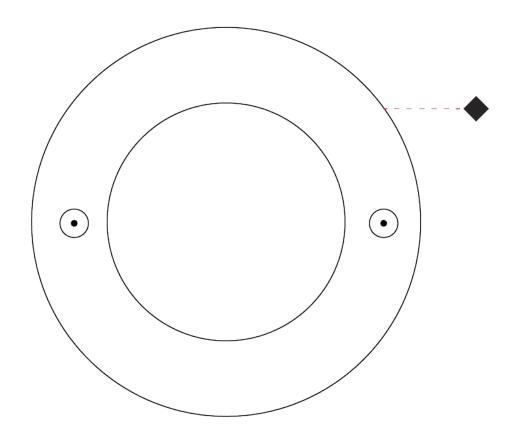




# **MINI FULL INOX RECESSED**

E9I633-

| ROJECT   |   |
|----------|---|
| YPE      |   |
| PECIFIER | _ |
| UANTITY  | _ |
| ATE      | _ |







### MINI

| PROJECT   |  |  |
|-----------|--|--|
| TYPE      |  |  |
| SPECIFIER |  |  |
| QUANTITY  |  |  |
| DATE      |  |  |

#### **Fixture Finish**

Stainless Steel Inox - SST



**Digital:** Not all screens are calibrated the same, and therefore, colors will appear differently between screens. **Physical:** When texture is involved, there will be variations in color, character and tone within a product series and between product families.





# MINI

# **LEGEND**

| T at I                    |  |          |  |                | anasial LED (unan request) DCD DCDW tunable  |
|---------------------------|--|----------|--|----------------|--|
| <u></u>                   | floor-mounted  | ¥        | pivotable  | ⊛              | special LED (upon request) RGB, RGBW, tunable,<br>gold+, meat+, art+, fashion+                 |
| 7                         | wall and ceiling: recessed and surface mounted               | ى        | rotating   | 0              | warm dim / natural dimming LED   |
| $\overline{\uparrow}$     | ceiling-mounted and wall-mounted                             | Œ        | illuminate tilted  | 0              | rechargeable battery powered   |
| $\rightarrow$             | wall-mounted   | I        | color of suspension cable                                    | 71400          | fixture with natural vivid LED (upon request)  |
| Y                         | omni-directional light distribution                          | 1        | length of suspension cable                                   | CRI            | color rendering index  |
| À                         | direct light distribution                                    | Δ        | reflector degree selection                                   | (K)            | color temperature  |
| X                         | direct/indirect light distribution                           | s s      | super spot   | (X)            | lumen (luminous flux)  |
| Y                         | indirect light distribution                                  | *        | lens   | (₹             | efficacy (lumens per watt)   |
|                           | asymmetric light distribution                                | 8        | lens pack  | UGR            | Unified Glare Rating (UGR) range from 5-40   |
| $\overline{\Lambda}$      | aura light distribution                                      | 0        | shine ring   | *              | marine grade (AISI 316 stainless steel)  |
| R                         | round wall or ceiling cut-out                                | $\odot$  | integrated shine ring with diffuser                          | 3              | walk on  |
| \(\mathbb{I}\)            | square wall or ceiling cut-out                               |          | free individual colors 01-29                                 | <b>②</b>       | drive on   |
| <b>€</b> €                | the supplied jig specifies the cutout dimensions             | Ċ        | individual colors: 00 (free of charge), 01-25 (extra charge) | DSC            | Dark Sky Compliance  |
| <b>d</b> • <sub>*</sub> → | minimum distance (meters) lamp - object                      | <b>♦</b> | luminaire part to be colored (F1)                            | Ġ              | Americans with Disabilities Act (less than 4" off the wall located between 27"-84" from floor) |
| $\hat{\pm}$               | recessed depth   |          | luminaire part to be colored (F2)                            |                | lamp protected against explosion   |
| 1                         | ceiling thickness in mm                                      | •        | luminaire part to be colored (F3)                            |                | blown glass using traditional methods by master glass blower                                   |
| 1                         | ceiling thickness selection                                  |          | luminaire part to be colored (F4)                            | <b>4</b> ⊚     | 100  |
|                           | dimmable DP (phase), DV (0-10V), DD (dali), DS (step-dim)    | •        | luminaire part to be colored (F5)                            |                | protection class I, protection insulation  |
|                           | included or excluded LED driver/transformer/<br>control gear | •        | color of 3-circuit adaptor                                   |                | protection class II, protection insulation   |
| 8                         | separately switchable  | $\odot$  | indirect diffuser  | . <b>(II</b> ) | ETL Certified to UL and CSA Standards  |
| <b>9</b>                  | sensor   | 0        | direct diffuser  | c (U) us       | UL Certified to UL and CSA Standards   |
|                           | remote control   | 1        | ball-proof (upon request)                                    | <b>(B)</b>     | CSA Certified to UL and CSA Standards  |
| 9                         | available upon request                                       | O        | accessory  | <b>Z</b>       | Certified for North American Standards   |

### **IP RATING**

| IP20 | protected against ingress of solid bodies greater than 12.5mm (finger)  |
|------|---|
| IP33 | protected against ingress of solid bodies greater than 2.5mm<br>protected against sprays of water up to 60 degrees from the vertical (rain)   |
| IP40 | protected against ingress of solid bodies greater than 1mm (wire) no protection against the ingress of moisture                               |
| IP43 | protected against ingress of solid bodies greater than 1mm (wire) protected against sprays of water up to 60 degrees from the vertical (rain) |
| IP44 | protected against ingress of solid bodies greater than 1mm (wire) protected against water splashed from all directions                        |
| IP54 | protected against limited ingress of dust (wet rooms/covered outdoor areas) protected against water splashed from all directions              |
| IP65 | protected against ingress of dust<br>protected against jets of water  |
| IP66 | protected against ingress of dust<br>protected against powerful jets of water or heavy seas   |
| IP67 | protected against ingress of dust<br>protected against immersion of water between 15cm - 1m for 30 minutes                                    |
| IP68 | protected against ingress of dust protected against immersion of water under pressure for long periods  |

### **IK RATING**

above the surface)

| IK03 | protected against 0.35 joules impact (equivalent to 0.25kg mass dropped from 140mm above the surface) |
|------|---|
| IK04 | protected against 0.5 joules impact (equivalent to 0.25kg mass dropped from 200mm above the surface)  |
| IK05 | protected against 0.7 joules impact (equivalent to 0.25kg mass dropped from 280mm above the surface)  |
| IK06 | protected against 1 joules impact (equivalent to 0.25kg mass dropped from 400mm above the surface)    |
| IK07 | protected against 2 joules impact (equivalent to 0.5kg mass dropped from 400mm above the surface)     |
| IKOB | protected against 5 joules impact (equivalent to 1.7kg mass dropped from 300mm above the surface)     |
| IK09 | protected against 10 joules impact (equivalent to 5.0kg mass dropped from 200mm above the surface)    |
| IK10 | protected against 20 joules impact (equivalent to 5.0kg mass dropped from 400mm above the surface) $$ |

protected against 0.14 joules impact (equivalent to 0.25kg mass dropped from 56mm

protected against 0.2 joules impact (equivalent to 0.25kg mass dropped from 80mm above the surface)  $\,$